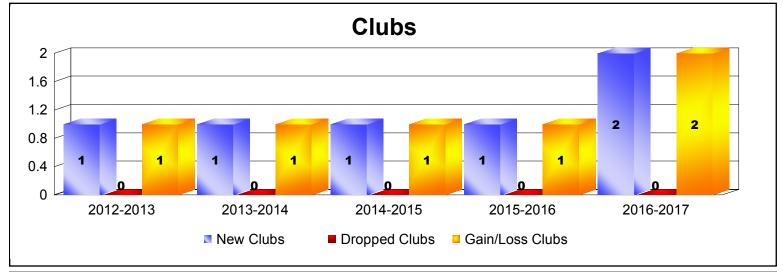
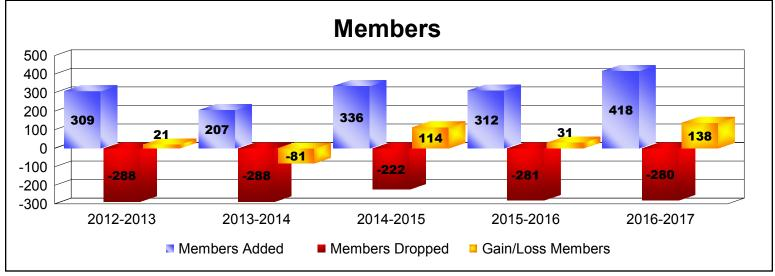
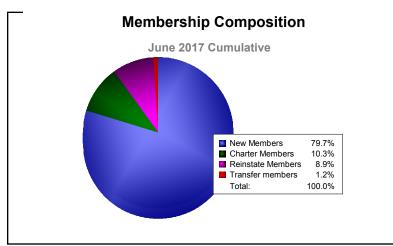
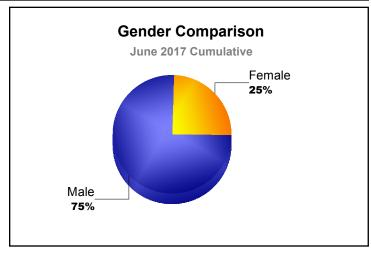
District 3232F2 As of June 2017 Cumulative

Year	New Clubs	Dropped Clubs	Gain/ Loss Clubs	New Members	Charter Members	Reinstate Members	Transfer Members	Total Member Added	Total Members Dropped	Gain/ Loss Members
2012-2013	1	0	1	271	30	7	1	309	-288	21
2013-2014	1	0	1	170	27	8	2	207	-288	-81
2014-2015	1	0	1	282	39	13	2	336	-222	114
2015-2016	1	0	1	258	28	25	1	312	-281	31
2016-2017	2	0	2	333	43	37	5	418	-280	138
Average	1	0	1	263	33	18	2	316	-272	45









MBR0065 Page 1 of 1 7/21/2017 12:52:07PM